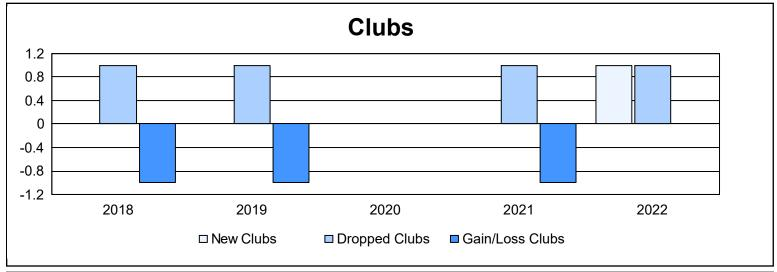
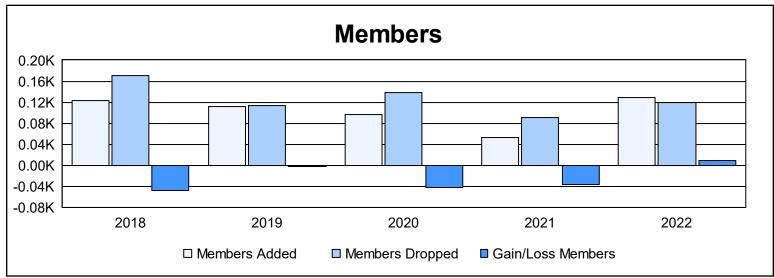
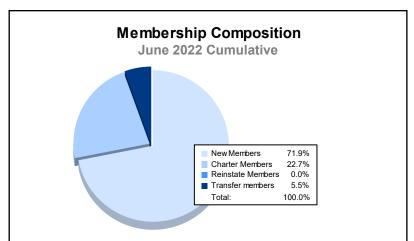
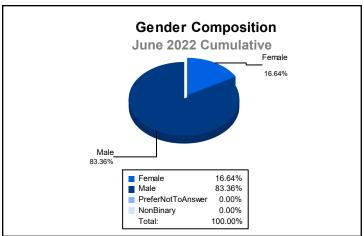
District 114 O As of June 2022 Cumulative

Year	New Clubs	Dropped Clubs	Gain/ Loss Clubs	New Members	Charter Members	Reinstate Members	Transfer Members	Total Member Added	Total Members Dropped	Gain/ Loss Members
2017-2018	0	1	-1	100	0	1	22	123	171	-48
2018-2019	0	1	-1	105	2	2	3	112	114	-2
2019-2020	0	0	0	87	0	0	9	96	138	-42
2020-2021	0	1	-1	43	1	0	9	53	90	-37
2021-2022	1	1	0	92	29	0	7	128	119	9
Average	0	1	-1	85	6	1	10	102	126	-24









MBR0065 Page 2 of 2 6/8/2023 7:57:02AM